
Short Monologues for Auditions: A Comprehensive Guide for Success

Auditions are a nerve-wracking experience for actors, but they are also a chance to showcase your talent and land the role you've been dreaming of. One of the most important parts of an audition is the monologue, which gives you a chance to demonstrate your range, your acting skills, and your ability to connect with the audience.



Short Monologues for Auditions by Frank Catalano

🚖 🚖 🚖 🌟 🔺 4 ou	t of 5
Language	: English
File size	: 419 KB
Text-to-Speech	: Enabled
Screen Reader	: Supported
Enhanced typesetting	: Enabled
Word Wise	: Enabled
Print length	: 108 pages
Lending	: Enabled



If you're not familiar with the term, a monologue is a speech given by a single character, usually to express their thoughts and feelings. Monologues are often used in plays and films to reveal character backstory, provide exposition, or create dramatic tension.

In an audition, a monologue is your chance to show the casting director what you can do. It's your opportunity to make a strong impression and convince them that you're the right person for the role.

How to Choose the Right Monologue

The first step to preparing for an audition is choosing the right monologue. Not all monologues are created equal, and some will be better suited to your skills and experience than others.

Here are a few things to consider when choosing a monologue:

- Your age and gender: The monologue should be appropriate for your age and gender. If you're a young actor, you'll want to choose a monologue from a play that is written for young people. If you're an older actor, you'll want to choose a monologue from a play that is written for older people.
- Your skill level: If you're a beginner, you'll want to choose a monologue that is relatively easy to learn and perform. As you gain more experience, you can start to challenge yourself with more difficult monologues.
- Your strengths: Choose a monologue that showcases your strengths as an actor. If you're good at comedy, choose a comedic monologue. If you're good at drama, choose a dramatic monologue.
- The play: If you're auditioning for a specific play, it's a good idea to choose a monologue from that play. This will show the casting director that you're familiar with the material and that you're prepared to take on the role.

How to Prepare a Monologue

Once you've chosen a monologue, it's time to start preparing for your audition. Here are a few tips:

- Read the play: If you're auditioning for a specific play, it's important to read the entire play so that you can understand the context of the monologue.
- Analyze the character: Who is the character speaking the monologue? What are their motivations? What are their goals? The more you understand the character, the better you'll be able to deliver the monologue.
- Memorize the monologue: It's important to memorize the monologue so that you can deliver it with confidence. However, don't just memorize the words. Try to understand the meaning of the words and the emotions that the character is expressing.
- Practice, practice, practice: The more you practice, the better you'll be at delivering the monologue. Practice in front of a mirror, practice with a friend, or practice in front of a camera.

How to Deliver a Monologue

On the day of your audition, it's important to be confident and relaxed. Here are a few tips for delivering a great monologue:

- Make eye contact with the casting director: This will help you connect with them and make them feel like you're speaking directly to them.
- Use your body language: Your body language can convey a lot about the character you're playing. Use your gestures, your facial expressions, and your posture to bring the character to life.


- Speak clearly and confidently: Your voice is your instrument, so make sure you use it to its full potential. Speak clearly and confidently, and project your voice so that the casting director can hear you.
- Be yourself: The most important thing is to be yourself and let your personality shine through. The casting director wants to see who you are and what you can do, so don't try to be someone you're not.

Auditioning for a role can be a daunting experience, but it's also an opportunity to showcase your talent and land the role you've been dreaming of. By following the tips in this guide, you can choose, prepare, and deliver a monologue that will leave a lasting impression on the casting director and help you land the role.

Good luck!

Additional Resources

- 6 Tips for Nailing a Monologue Audition
- How to Do a Dramatic Monologue for an Audition
- Monologue Audition Tips from an Acting Coach



🚖 🚖 🚖 🚖 4 out of 5		
Language	;	English
File size	;	419 KB
Text-to-Speech	:	Enabled
Screen Reader	:	Supported
Enhanced typesetting	;	Enabled
Word Wise	:	Enabled
Print length	:	108 pages
Lending	:	Enabled

Short Monologues for Auditions by Frank Catalano






Killing A King: The Assassination Of Yitzhak Rabin And The Remaking Of Israel

The Assassination Of Yitzhak Rabin And The Remaking Of Israel ## ** An Event That Reshaped a Nation's Destiny ** On an autumn evening in 1995, a single shot shattered...

THE REPARTIES OF FITTERS FARMER





Death in Benin: Where Science Meets Voodoo

In the West African nation of Benin, death is not simply the end of life. It is a complex and mysterious process that is believed to involve both the physical and spiritual...